# CERNER COMMUNITY BEHAVIORAL HEALTH (CCBH) USER TRAINING FREQUENTLY ASKED QUESTIONS (FAQs)

V. 03/2024



	3	<b>*</b>
Tab	le Cor	ntents


HOW DO I REGISTER MY STAFF FOR CCBH TRAINING?
WHAT IS THE TRAINING REGISTRATION PROCESS? P. 4
WHEN ARE THE TRAINING REGISTRATION FORMS DUE?P. 5
WHAT ARE THE TRAINING TRACKS FOR MY STAFF?P. 6
ARE THERE SPECIFIC TRAINING DETAILS FOR ADMINISTRATIVE STAFF? P. 7
ARE THERE SPECIFIC TRAINING DETAILS FOR CLINICAL CRISIS HOUSE STAFF? P. 8
ARE THERE TRAINING DETAILS FOR CLINICAL & MHRS STAFF (ADULT PROGRAM)? P. 9
ARE THERE SPECIFIC TRAINING DETAILS FOR PARAPROFESSIONAL STAFF? P.10
ARE THERE SPECIFIC TRAINING DETAILS FOR PRESCRIBERS P.11
ARE THERE SPECIFIC TRAINING DETAILS FOR NURSING STAFF? P.12
HOW DO I REGISTER STAFF FOR THE ELECTRONIC PRESCRIPTIONS TRAINING? P.13
DO YOU OFFER SPECIAL ACCOMMODATIONS? P.14
WHAT IS THE PROCESS FOR EXTENDED LEAVES? P.14
WHAT HAPPENS TO INACTIVE USER ACCOUNTS P.15
WHAT SHOULD I EXPECT ON THE DAY OF TRAINING

# Questions about registration?

E-mail us at: sdu\_sdtraining@optum.com

Or call Optum at: 800-834-3792 (Option #3)

# HOW DO I REGISTER MY STAFF FOR CCBH TRAINING?



We have prepared this guidebook to assist you in understanding what steps to take to register your staff for CCBH training.

- Step 1: Use this guide to find the training that your staff need to attend
- Step 2: Go to the www.regpack.com/reg/optum website and follow the registration prompts.
  - After you complete the process, you will receive an email confirmation for the class.
- **Step 3:** Follow the paperwork requirement and timelines

Note: Access Request Form (ARF) Paperwork must be submitted and cleared to MH MIS NO LATER than 7 calendar days prior to the scheduled class. If paperwork is not submitted, even when you have received a confirmation for your training, you will not be guaranteed a virtual seat and may be asked to reschedule the training.

What paperwork needs to be submitted to MH MIS and where can I find them?

• Click HERE and download the ARF Tip Sheet and forms

How do you submit the forms to MH MIS?

- Email forms to all three following email addresses:
  - o MHEHRAccessRequest.HHSA@sdcountyca.gov,
  - o BHSCredentialing@optum.com and
  - o MHEHRSupport.HHSA@sdcounty.ca.gov

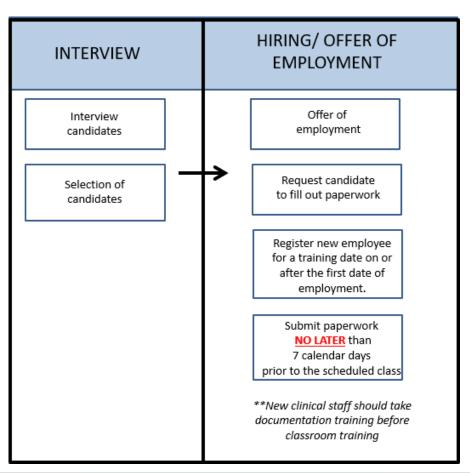
Questions about registration?
E-mail us at: <a href="mailto:sdu\_sdtraining@optum.com">sdu\_sdtraining@optum.com</a>

## WHAT IS THE TRAINING REGISTRATION PROCESS?

To make the registration process easier for you and your staff, we recommend that you plan the training of your staff well before their first day of employment. Programs that are successful use the flow below to ensure that their staff are trained as soon as possible.

We encourage you to take a look at this process and follow the instructions in this guide.

\*\*In an effort to assist new or returning staff to more successful understanding of the link between clinical assessments and client plans, QM has developed documentation trainings for both the Children and the Adult System of Care. It is best to have newly hired staff attend a full Documentation Training prior to their CCBH training if at all possible. This will allow newly hired staff to focus on learning the functionality of CCBH during the training on the software (which is the sole intent on CCBH training - not to be seen as a replacement for training in Documentation Standards). If you are unable to participate in documentation training, your Program Manager may be able to assist with guiding you on documentation standards.



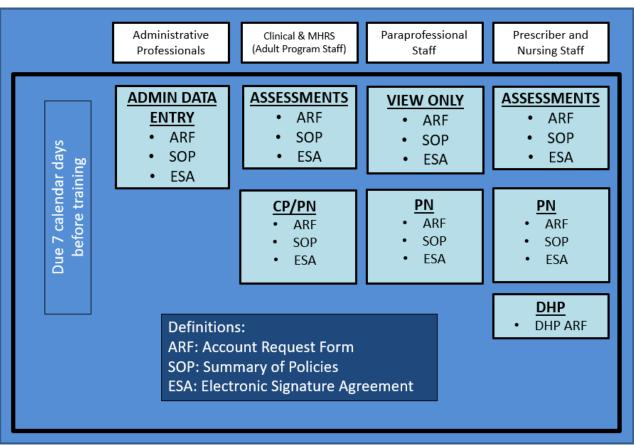
Did you know?
The County of San Diego has trained more than 24,572 attendees in 4,181 classes in CCBH since February 2010 with an average overall satisfaction score of 95%?

Tip: To avoid delays, check the accuracy of your paperwork before you send it to MH MIS.



# WHEN ARE THE TRAINING REGISTRATION FORMS DUE?

Each CCBH training requires different paperwork to be submitted. Read the guide below to know what paperwork you need to submit and the timelines to follow.



#### Example:

Joe needs Assessments training.



Q: Joe wants to attend Assessments training on the 16th. What date MUST his paperwork be turned in by to avoid being excluded?

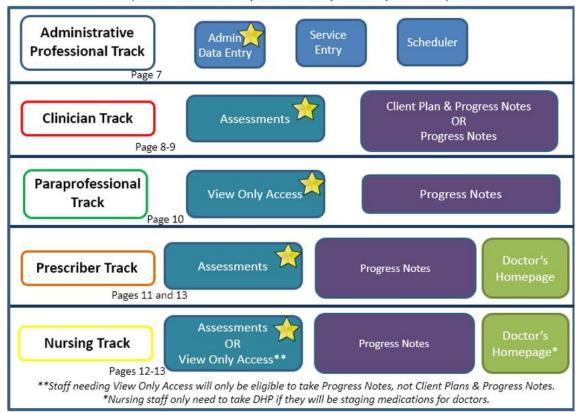
**A:** Joe's paperwork MUST be submitted by the 9<sup>th</sup>. If no paperwork is submitted by the 9<sup>th</sup>, he will be excluded and asked to reschedule his training.

SUN	MON	TUES	WED	THUR	FRI	SAT
	1	2	3 Last day	4 paperwork o	5 can be subm	6
7	8	9 –		ning on the		
14	15	<b>™</b>	17 Trai	18 ning Date	19	20
21	22	23	24	25	26	27
28	29	30	31			

To register for training, go to the <a href="https://www.regpack.com/reg/optum">www.regpack.com/reg/optum</a> website, and follow the directions on page 3 in this training FAQs.

#### WHAT ARE THE TRAINING TRACKS FOR MY STAFF?

In this guide, you will find all of the information necessary to make decisions about CCBH training. Below is the grid that explains the **typical order** in which people attend training. Please read the guide as your program may have special situations that may be addressed by the County MH MIS Help Desk.





Note: Classes with stars are required prerequisites to attend the rest of the classes on the track. For View Only Access, there is no training class to take. Staff receive access automatically. Once forms are processed by MH MIS, MH MIS sends an email to the staff that includes login information, a resource packet, and a link to a video tutorial.

*Not sure what kind of training to take?* 

Talk to your Program Manager or e-mail the County MH MIS Help Desk at:

MHEHRSupport.HHSA@sdcounty.ca.gov



#### ARE THERE SPECIFIC TRAINING DETAILS FOR ADMINISTRATIVE STAFF?

#### \* ADMIN TRAINING \*

**REQUIRED PAPERWORK**: SOP, ARF, and ESA forms need to be submitted to the MH MIS Unit **REGISTRATION**: Go to the <a href="https://www.regpack.com/reg/optum">www.regpack.com/reg/optum</a> website and follow the prompts. After you complete the process, you will receive an email confirmation for the class.

PAPERWORK SUBMISSION: Follow the paperwork requirement and timelines

\* Note: Trainees who do not submit ARF paperwork and are not cleared by MH MIS 7 calendar days prior to training, may be turned away and asked to reschedule.

turned away and asked to reschedule.			
NAME OF TRAINING	DESCRIPTION	PRE-REQUISITES	FOR THE FOLLOWING STAFF
ADMIN DATA ENTRY	Learn to add new clients and open/close assignments	None	Staff whose job duties include searching for and/or adding new clients, and opening/closing assignments to the Unit/SubUnit
Note: It	s OK to sign up for all the training on this trac	k at the same time on t	he website!
SERVICE ENTRY	Learn to enter individual and group services into CCBH	Completed and passed Admin Data Entry Training	Staff whose job duties include entering services into CCBH —
SCHEDULER	Learn to set up and manage all aspects of the Scheduler product in CCBH (exprogram schedule, staff schedules, and ongoing meetings)	Completed and passed Admin Data Entry Training	Staff whose job duties include setting up and managing Scheduler information in CCBH
FINANCIAL	Consult the Financial Eligibility and Billing Manual on the Optum website or email MHBillingUnit.HHSA@sdcounty.ca.gov	None	Staff whose job duties include entering insurance and financial information into CCBH
REPORTS	Providers interested in CCBH Reports will be directed to the Reports Manual and a link to a video tutorial on the Optum website only	None	Admin staff who will be responsible for running reports for their program

If you are an approved Medical Records Tech with dual IDs, you only need to attend Admin Data Entry to obtain access for both accounts! If you have already attended Admin Data Entry, please email <a href="mailto:sdu\_sdtraining@optum.com">sdu\_sdtraining@optum.com</a>.

Questions about registration? E-mail us at: sdu\_sdtraining@optum.com





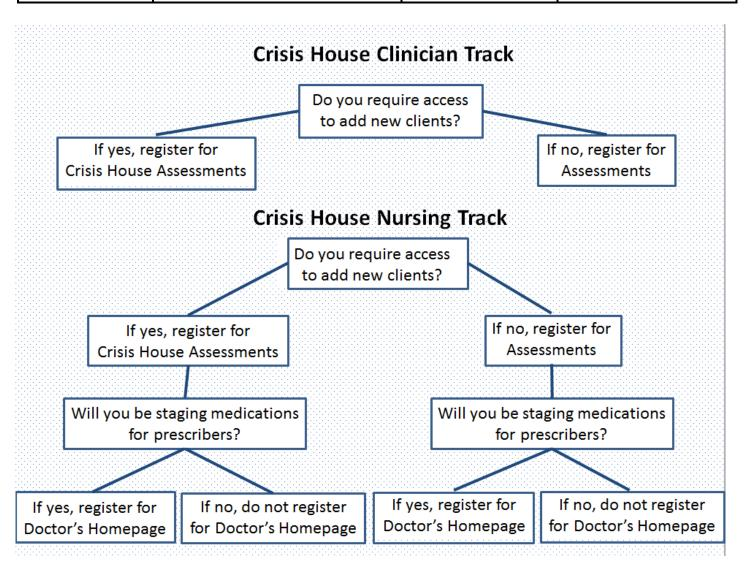
#### ARE THERE SPECIFIC TRAINING DETAILS FOR CLINICAL CRISIS HOUSE STAFF?

#### \* ASSESSMENTS \*

**REQUIRED PAPERWORK**: SOP, ARF, and ESA forms need to be submitted to the MH MIS Unit **REGISTRATION**: Go to the <a href="https://www.regpack.com/reg/optum">www.regpack.com/reg/optum</a> website and follow the prompts. After you complete the process, you will receive an email confirmation for the class. **PAPERWORK SUBMISSION**: Follow the paperwork requirement and timelines

\* Note: Trainees who do not submit ARF paperwork and are not cleared by MH MIS 7 calendar days prior to training, may be turned away and asked to reschedule.

NAME OF TRAINING	DESCRIPTION	PRE-REQUISITES	FOR THE FOLLOWING STAFF
CRISIS HOUSE ASSESSMENTS - ADD ACCESS	Learn to locate clients, to use the Clinician's Homepage to manage client information in the EHR, to add and complete clinical assessments, to access information to coordinate client care, to add new clients, and to open assignments to unit/subunit	None	24-hour program staff who complete clinical assessments for clients at their program and carry a caseload. Staff job duties may include searching for and/or adding new clients, and opening assignments to the Unit/SubUnit



### ARE THERE TRAINING DETAILS FOR CLINICAL AND MHRS STAFF (ADULT PROGRAM)?

#### \* ASSESSMENTS \*

REQUIRED PAPERWORK: SOP, ARF, and ESA forms need to be submitted to the MH MIS Unit

**REGISTRATION:** Go to the <a href="www.regpack.com/reg/optum">www.regpack.com/reg/optum</a> website and follow the prompts. After you complete the process, you will receive an email confirmation for the class.

PAPERWORK SUBMISSION: Follow the paperwork requirement and timelines

\* Note: Trainees who do not submit ARF paperwork and are not cleared by MH MIS 7 calendar days prior to training, may be turned away and asked to reschedule. \*

NAME OF TRAINING	DESCRIPTION	PRE-REQUISITES	FOR THE FOLLOWING STAFF
ASSESSMENTS - ADD ACCESS	Learn to locate clients assigned to the staff's Unit/SubUnit, to use the Clinician's Homepage to manage client information in the EHR, to add and complete clinical assessments, and to access information to coordinate client care	None	Staff who complete clinical assessments for clients at their program and carry a caseload

#### \* CLIENT PLANS AND PROGRESS NOTES \*

REQUIRED PAPERWORK: SOP, ARF, and ESA forms need to be submitted to the MH MIS Unit

**REGISTRATION:** Go to the <u>www.regpack.com/reg/optum</u> website and follow the prompts. After you complete the process, you will receive an email confirmation for the class.

PAPERWORK SUBMISSION: Follow the paperwork requirement and timelines

Choose only one of the courses below

\* Note: Trainees who do not submit ARF paperwork and are not cleared by MH MIS 7 calendar days prior to training, may be turned away and asked to reschedule. \*

NAME OF TRAINING	DESCRIPTION	PRE-REQUISITES	FOR THE FOLLOWING STAFF
PROGRESS NOTES  OR	Learn to locate and view Client Plans for clients assigned to the staff's Unit/SubUnit  Learn to locate, view, and add Progress Notes in the EHR for clients assigned to the staff's Unit/SubUnit  Staff with View Only access, will also learn to add a Problem List.	Completed and passed Assessments Training  These may include:  Assessments Add Access Training  Email MH MIS for View Only Access	Staff who add Progress Notes and look at Client Plans in the clinical record but <b>DO NOT</b> add, review, revise, sign, and/or co-sign Client Plans
CLIENT PLANS and PROGRESS NOTES	Learn to locate and add, review, revise, sign, or co-sign Client Plans for clients assigned to the staff's Unit/SubUnit  Learn to locate, view, and add Progress Notes in the EHR for clients assigned to the staff's Unit/SubUnit	Completed and passed Assessments Add Access Training	Staff who add Progress Notes in the clinical record <b>AND</b> add, review, revise, sign, and/or co-sign Client Plans

<sup>\*</sup> If your program only enters Limited Service Log (LSL), register for the Progress Notes Class.\*

#### ARE THERE SPECIFIC TRAINING DETAILS FOR PARAPROFESSIONAL STAFF?

#### \* VIEW ONLY—ASSESSMENTS ACCESS \*

REQUIRED PAPERWORK: SOP, ARF, and ESA forms need to be submitted to the MH MIS Unit

For View Only Access, there is no training class to take. Staff receive access automatically. Once forms are processed by MH MIS, MH MIS sends an email to the staff that includes login information, a resource packet, and a link to a video tutorial.

#### \* PROGRESS NOTES \*

**REQUIRED PAPERWORK**: SOP, ARF, and ESA forms need to be submitted to the MH MIS Unit **REGISTRATION**: Go to the <a href="https://www.regpack.com/reg/optum">www.regpack.com/reg/optum</a> website and follow the prompts. After you complete the process, you will receive an email confirmation for the class. **PAPERWORK SUBMISSION**: Follow the paperwork requirement and timelines

\* Note: Trainees who do not submit ARF paperwork and are not cleared by MH MIS 7 calendar days prior to training, may be turned away and asked to reschedule. \*

NAME OF TRAINING	DESCRIPTION	PRE-REQUISITES	FOR THE FOLLOWING STAFF
PROGRESS NOTES	Learn to locate and view Client Plans for clients assigned to the staff's Unit/SubUnit  Learn to locate, view, and add Progress Notes in the EHR for clients assigned to the staff's Unit/SubUnit  Staff with View Only Access, will also learn how to enter a Problem List.	View Only Assessments Access forms processed by MH MIS	Staff who add Progress Notes and look at Client Plans in the clinical record but <b>DO NOT</b> add, review, revise, sign, and/or co-sign Client Plans

#### Tips:

Before you register for training online, talk to your Program Manager to make sure that you're registering for the correct class.



To register for training, go to the <a href="https://www.regpack.com/reg/optum">www.regpack.com/reg/optum</a> website and follow the directions on page 3.

#### ARE THERE SPECIFIC TRAINING DETAILS FOR PRESCRIBERS?

#### \* ASSESSMENTS \*

**REQUIRED PAPERWORK**: SOP, ARF, and ESA forms need to be submitted to the MH MIS Unit **REGISTRATION**: Go to the <a href="https://www.regpack.com/reg/optum">www.regpack.com/reg/optum</a> website and follow the prompts. After you complete the process, you will receive an email confirmation for the class. **PAPERWORK SUBMISSION**: Follow the paperwork requirement and timelines

\* Note: Trainees who do not submit ARF paperwork and are not cleared by MH MIS 7 calendar days prior to training, may be turned away and asked to reschedule. \*

NAME OF TRAINING	DESCRIPTION	PRE-REQUISITES	FOR THE FOLLOWING STAFF
ASSESSMENTS- ADD ACCESS	Learn to locate clients assigned to the staff's Unit/SubUnit, to use the Clinician's Homepage to manage client information in the EHR, to add and complete clinical assessments, to access information to coordinate client care	None	Staff who complete clinical assessments for clients at their program and carry a caseload

#### \* PROGRESS NOTES \*

**REQUIRED PAPERWORK**: SOP, ARF, and ESA forms need to be submitted to the MH MIS Unit **REGISTRATION**: Go to the <a href="https://www.regpack.com/reg/optum">www.regpack.com/reg/optum</a> website and follow the prompts. After you complete the process, you will receive an email confirmation for the class. **PAPERWORK SUBMISSION**: Follow the paperwork requirement and timelines

\* Note: Trainees who do not submit ARF paperwork and are not cleared by MH MIS 7 calendar days prior to training, may be turned away and asked to reschedule. \*

NAME OF TRAINING	DESCRIPTION	PRE-REQUISITES	FOR THE FOLLOWING STAFF
PROGRESS NOTES	Learn to locate and view Client Plans for clients assigned to the staff's Unit/SubUnit Learn to locate, view, and add Progress Notes in the EHR for clients assigned to the staff's Unit/SubUnit	Completed and passed Assessments Training	Staff who add Progress Notes and look at Client Plans in the clinical record but <b>DO NOT</b> add, review, revise, sign, and/or co-sign Client Plans

<sup>\*</sup> If staff need access to write and/or stage prescriptions, see page 13.\*

#### ARE THERE SPECIFIC TRAINING DETAILS FOR NURSING STAFF?

#### \*ASSESSMENTS\*

**REQUIRED PAPERWORK**: SOP, ARF, and ESA forms need to be submitted to the MH MIS Unit **REGISTRATION**: Go to the <a href="https://www.regpack.com/reg/optum">www.regpack.com/reg/optum</a> website and follow the prompts. After you complete the process, you will receive an email confirmation for the class. **PAPERWORK SUBMISSION**: Follow the paperwork requirement and timelines

#### Choose only one of the options below

\* Note: Trainees who do not submit ARF paperwork and are not cleared by MH MIS 7 calendar days prior to training, may be turned away and asked to reschedule. \*

NAME OF TRAINING	DESCRIPTION	PRE-REQUISITES	FOR THE FOLLOWING STAFF
ASSESSMENTS- ADD ACCESS	Learn to locate clients assigned to the staff's Unit/SubUnit, to use the Clinician's Homepage to manage client information in the EHR, to add and complete clinical assessments, and to access information to coordinate client care	None	Staff who complete clinical assessments for clients at their program and carry a caseload

**Note:** For View Only Access, there is no training class to take. Staff receive access automatically. Once forms are processed by MIS, MIS sends an email to the staff that includes login information, a resource packet, and a link to a video tutorial."

#### \*PROGRESS NOTES\*

**REQUIRED PAPERWORK**: SOP, ARF, and ESA forms need to be submitted to the MH MIS Unit **REGISTRATION**: Go to the <a href="https://www.regpack.com/reg/optum">www.regpack.com/reg/optum</a> website and follow the prompts. After you complete the process, you will receive an email confirmation for the class. **PAPERWORK SUBMISSION**: Follow the paperwork requirement and timelines

\* Note: Trainees who do not submit ARF paperwork and are not cleared by MH MIS 7 calendar days prior to training, may be turned away and asked to reschedule. \*

NAME OF TRAINING	DESCRIPTION	PRE-REQUISITES	FOR THE FOLLOWING STAFF
PROGRESS NOTES	Learn to locate and view Client Plans for clients assigned to the staff's Unit/SubUnit Learn to locate, view, and add Progress Notes in the EHR for clients assigned to the staff's Unit/SubUnit	Completed and passed Add Access Assessments Training	Staff who add Progress Notes and look at Client Plans in the clinical record but <b>DO NOT</b> add, review, revise, sign, and/or co-sign Client Plans

<sup>\*</sup> Staff needing View Only Access will only be eligible to take Progress Notes, not Client Plans and Progress Notes.\*

<sup>\*</sup> If staff need access to write and/or stage prescriptions, see page 13.\*

# HOW DO I REGISTER STAFF FOR THE ELECTRONIC PRESCRIPTIONS TRAINING?

**REQUIRED PAPERWORK:** SOP, DHP ARF, and ESA forms need to be submitted to the MH MIS Unit **REGISTRATION:** Go to the <a href="www.regpack.com/reg/optum">www.regpack.com/reg/optum</a> website and follow the prompts. After you complete the process, you will receive an email confirmation for the class. **PAPERWORK SUBMISSION:** Follow the paperwork requirement and timelines

\* Note: Trainees who do not submit ARF paperwork and are not cleared by MH MIS 7 calendar days prior to training, may be turned away and asked to reschedule. \*

NAME OF TRAINING	DESCRIPTION	PRE-REQUISITES	FOR FOLLOWING STAFF
DOCTOR'S HOMEPAGE	Learn how to use the Doctor's Homepage to manage client information in the EHR, to add/edit medications and medical conditions, and to electronically prescribe medications	Completed and passed Add Access Assessments Training	Staff who will enter in medical conditions and stage or write prescriptions.  *If nursing staff will not be staging medications, they do not need to take DHP

### Did you know?

- When prescriptions are transmitted through the electronic health record database, there is higher medication compliance.
- In the United States about 20% of handwritten prescriptions go unfilled every year.

#### Questions about registration? E-mail us at:

Sdu\_sdtraining@optum.com



Questions about ARF paperwork? E-mail MH MIS at:

MHEHRAccessRequest.HHSA@sdcounty.ca.gov

# DO YOU OFFER SPECIAL ACCOMMODATIONS?

**REQUIRED PAPERWORK**: SOP, ARF, and ESA forms need to be submitted to the MH MIS Unit **REGISTRATION**: Go to the <a href="https://www.regpack.com/reg/optum">www.regpack.com/reg/optum</a> website and follow the prompts. After you complete the process, you will receive an email confirmation for the class. **PAPERWORK SUBMISSION**: Follow the paperwork requirement and timelines

\* Note: Trainees who do not submit ARF paperwork and are not cleared by MH MIS 7 calendar days prior to training, may be turned away and asked to reschedule. \*

NAME OF TRAINING	DESCRIPTION	PRE-REQUISITES	FOR FOLLOWING STAFF
SPECIAL ACCOMMODATIONS	To complete a training class with your program internally, rather than through the standard training process, email MH MIS	See "Pre-Requisite" section for the requested training	Staff with physical/ learning disabilities and/or expedited access needs

# WHAT IS THE PROCESS FOR EXTENDED LEAVES?

Instructions and guidelines for staff who know they are going to be out on leave for more than 90 days:

- Program Manager must notify the MH MIS Unit via email immediately and report the start and expected return date of the leave. This is only for those staff that due to a leave from work will not have access to log in and use the system
- Due to County policy, any account not active for 90 days or more must be deactivated for security reasons
- To regain access, the following must be completed and submitted to the MH MIS Unit: a new ARF, SOP, and ESA (if staff are employed by the County of San Diego, the SOP is not required)
- Processing of the account re-activation will take up to two weeks. It is suggested that
  paperwork be completed and submitted to MH MIS (with all necessary signatures) by the
  Program Manager up to two weeks prior to the staff scheduled return date.
- Once the staff returns from leave and have active account access, MH MIS will request a skills assessment evaluation. The evaluation is to determine if the staff can demonstrate the ability to successfully **and** independently navigate the system to complete their job duties proficiently in CCBH and determine whether they require full CCBH training or not.

**NOTE**: To be considered for a skills assessment in lieu of training, staff must have used CCBH consistently and demonstrated competence based on job duty access prior to leave.

#### **EXTENDED LEAVE**

REQUIRED PAPERWORK: SOP, ARF, and ESA forms need to be submitted to the MH MIS Unit

TIMEFRAME: Two weeks prior to the staff scheduled return date PAPERWORK SUBMISSION: MHEHRAccessRequest.HHSA@sdcounty.ca.gov

NAME OF TRAINING	DESCRIPTION	PRE-REQUISITES	FOR FOLLOWING STAFF
SKILLS ASSESSMENT SESSION	Evaluation for proficiency, retention, and independent navigation of the CCBH system. Those who do not pass will receive practice recommendations. They will then register for the appropriate class(es).  Access will not be granted to those who do not pass.	None	Open to all staff for all training. Program Manager must communicate the needs of the staff in order to schedule accordingly

## WHAT HAPPENS TO INACTIVE USER ACCOUNTS?

#### When CCBH accounts are locked for 90 days or more:

- Staff should contact MH MIS at MHEHRSupport.HHSA@sdcounty.ca.gov for direction.
- MH MIS Staff will assess needs and direct staff with further instructions.
- If approved, an Optum Staff will email the staff the required PowerPoint, sign-in sheet, schedule the Skills Assessments appointment.
- Staff will review the PowerPoint and complete the sign-in sheet.
- Staff will send the Optum Staff an email stating they reviewed the PowerPoint.
- Staff will also scan/email the signed sign-in sheet.

#### For CCBH accounts locked less than 90 days:

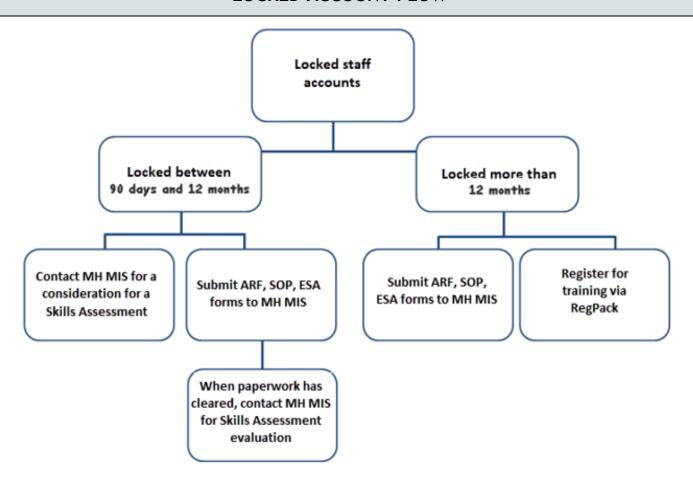
Contact Optum Support Desk at 1-800-834-3792 Option 1.

Optum provides a shadowed Skills Assessment session remotely. Staff will log into the CCBH Train environment at their place of work (Optum will provide a password if necessary). Optum will shadow the user to perform the required functions respective of their job role. Staff must be able to independently demonstrate their proficiency in using the system according to their job duties.

If Optum determines staff cannot show proficiency, they will require staff to register for virtual training through the RegPack website.

If Optum determines staff proficiency, they will reactivate the staff's account in Live.

#### LOCKED ACCOUNT FLOW



# WHAT SHOULD I EXPECT ON THE DAY OF TRAINING?

WHAT TO EXPECT: Training is held virtually.

You will receive an email from the trainer on the morning of your training date. The email will include your training materials, instructions to login, and video tutorial link. You can expect to receive the email between 8:30AM - 8:45AM on the training date.

You will have until 4:30PM to complete your work. However, the trainer will give you a 4:00PM deadline so they have enough time to check your work and reply back, if corrections are needed. While the training class is virtual/remote, trainers will be available for questions and provide support throughout the day via email and/or phone calls.

To register for training, go to the <a href="www.regpack.com/reg/optum">www.regpack.com/reg/optum</a> website, and follow the directions on page 3 in this training FAQs.

